Year 1 Autumn Themed

Maths Activity Booklet

Name:			





Number bonds to 10

Draw a line to join pairs of pumpkins that go together to make 10.








Addition and Subtraction to 20


Use the code breaker to colour in the autumn objects.

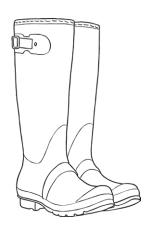
Answer:	15	16	17	18	19	20
Colour:	red	orange	yellow	green	blue	brown















Counting in 10s Dot to Dot

Join the dots to reveal the picture!







Addition and Subtraction Facts up to 20 Mosaic

Solve the calculations to reveal the hidden picture. Each answer has a special colour.

brown = 0 to 5

orange = 6 to 10 red = 11 to 15


yellow = 16 to 20

				10 + 6	20 - 5	20 – 4	12 + 1	15 – 2
			9 + 6	19 – 6	5 - 1	6 + 5	10 + 10	9 + 2
18 - 10	16 - 5		16 + 4	16 – 3	9 + 3	18 - 14	20 - 8	17 + 1
7 + 7	20 - 2	20 - 11		5 - 4	20 - 3	5 - 0	17 - 6	2 + 1
19 - 10	17 - 8	18 - 0	17 - 2	7 + 4	16 - 11	13 - 9	19 - 14	9 + 4
6 + 6	5 - 1	20 - 10	7 + 8		19 – 5	17 - 12	1 + 0	19 + 1
2 + 2	5 + 0	10 - 5	19 - 3			2 + 1	1 + 2	
14 + 2	1 + 4	11 - 2				4 + 1	12 - 7	
	19 - 14					1 + 1	20 - 15	
	1 + 0					2 + 3	5 - 4	



I Spy and Count to 20

Count the autumn objects and write the numeral and number words.







I Spy and Count to 20

Count the number of autumn related items and write the numeral and number word in the box.


Object	Numeral	Number Word	Object	Numeral	Number Word






Ordinal Numbers

Label the fireworks with the correct ordinal number and ordinal number word to put them in the right order for the display.


















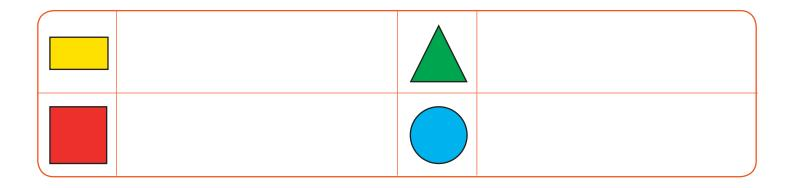


visit twinkl.com twinkl Country Standard Approved

2D Shape Hunt

Count and colour the 2D shapes hidden in this autumn scene.










Counting in 2s Maze

Help the combine harvester find the path through the wheat maze to the shed by counting on in 2s from zero.








One More One Less

Write one more one less than the number shown on the bonfire treats.

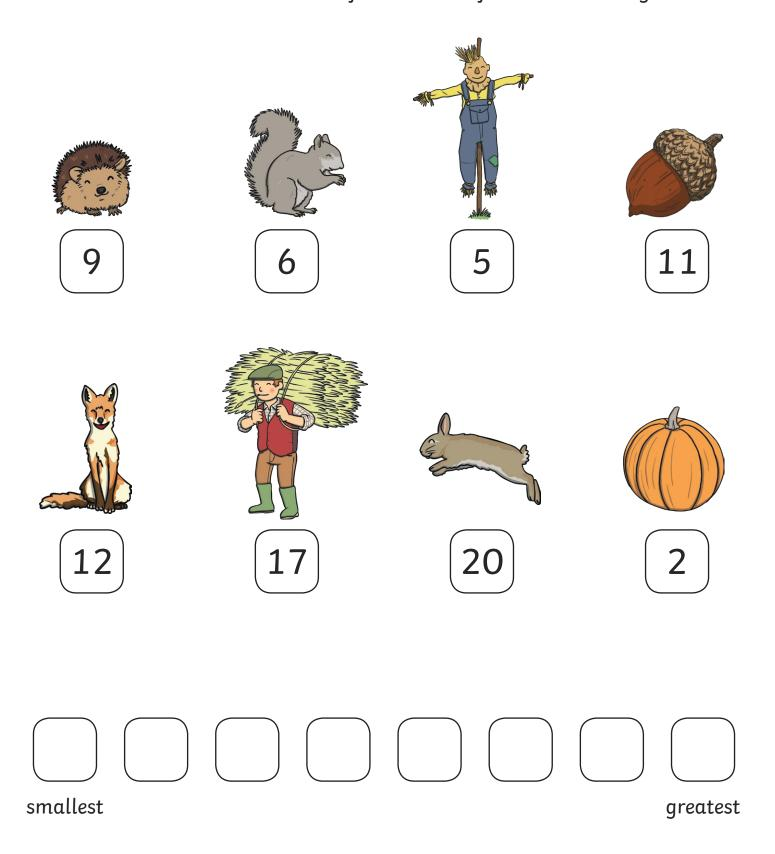






Ordering Numbers

Write the numbers under the objects in order from smallest to greatest.



Autumn Activities Board Game

You will need:

- Counters
- · A dice
- Pencil

Instructions

- Each player starts the game with 20 points.
- Take turns to throw the dice and move your counter around the board.
- When you land on a square, add or subtract the points on that square to or from your score.
- When a player reaches the finish, the player with the most points is the winner.

Keep track of your score here:

Name:	Name:	Name:	Name:
20	20	20	20





